

INDEX

Location

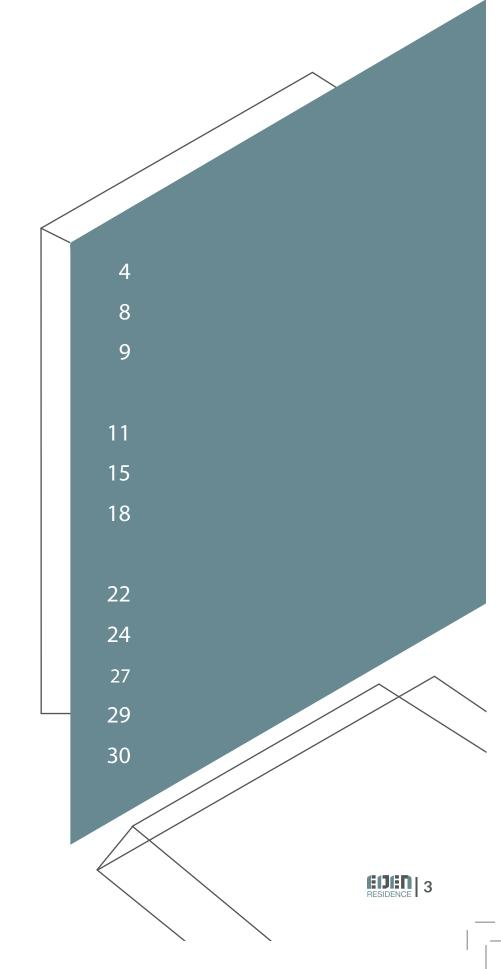
• EDEN Destination Map

Plans

- Basement Floor Plan
- Ground Floor Plan
- Typical Floor Plan Block A
- Typical Floor Plan Block B
- Typical Floor Plan Block C

Interior Design

- Entrance
- Salon
- Master Bedroom
- Kitchen
- Specifications






LOCATION IN DAM WEL FAREZ

Aden is located in Front of The Engineer's Syndicate in Tripoli with a stunning View and Lovely open architecture, and a great Location in Dam w Farez.







PLANS

BASEMENT FLOOR PLAN
GROUND FLOOR PLAN
TYPICAL FLOOR PLAN BLOCK A
TYPICAL FLOOR PLAN BLOCK B
TYPICAL FLOOR PLAN BLOCK C

BASEMENT FLOOR PLAN



GROUND FLOOR PLAN



Block A | 233 sqm

DON'T MISS THE CHANCE OF OWNING YOUR DREAM HOME AND EXPERIENCING THE SEVEN STAR LIFESTYLE






TYPICAL FLOOR PLAN | BLOCK A | 233 SQM

- Master Bedroom(525x335)
- Salon & Dining (820x415)
- Living Room (455x355)
- Bedroom 1 (395x395)
- Bedroom 2 (395x335)
- Bathroom 1 (150x200)
- Bathroom 2 (175x330)
- Balcony 1 (590x210)
- Balcony 2 (330x140)
- Kitchen (350x505)
- Maid's Room (175x220)








life Began in








TYPICAL FLOOR PLAN | BLOCK B | 215 sqm

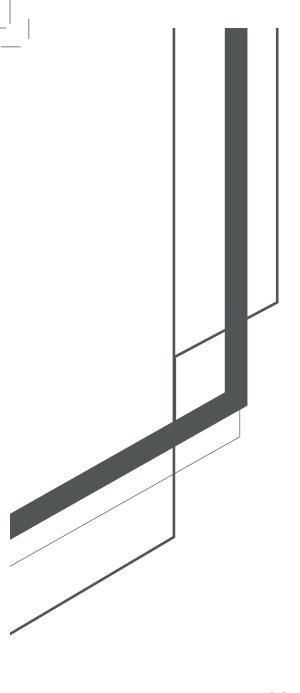
- Salon (735x395)
- Dining Room (395x380)
- Living Room (400x435)
- Master Bedroom(355x455)
- Bedroom 1 (390x340)
- Bedroom 2 (455x340)
- Bathroom 1 (250x170)
- Bathroom 2 (200x145)
- Bathroom 3 (225x180)
- Balcony 1 (535x215)
- Balcony 2 (185x505)
- Kitchen (450x360)
- Maid's Room (195x135)













TYPICAL FLOOR PLAN | BLOCK C | 215 SQM

- Master Bedroom(445x345)
- Salon & Dining (395x795)
- Living Room (455x355)
- Bedroom 1 (395x325)
- Bedroom 2 (330x410)
- Bathroom 1 (170x215)
- Bathroom 2 (170x200)
- Balcony 1 (430x190)
- Balcony 2 (485x1250)
- Kitchen (410x340)
- Maid's Room (135x210)


















SPECIFICATIONS

CIVIL WORK

- Double wall
- Anti-Seimic design

Aluminum

- Technal Jx
- Roller Shutters
- Double Glass

Common Servises

- Generators
- Interphone Wirless
- Videophon
- 3 Parking & Storage Room
- Automatic Parking Gates
- Two Elevaters ups online & geerless

Kitchen & Wc

• European ceramic

Bedrooms

• European ceramic

Decor Gypsum Board Doors

- Veneered Oak For all doors
- Stainless Steel handles
- Wood Kitchens as per customer's request at no additional cost

Electrical & Mechanical Fixtures

- Gewiss fixture & sockets 2019
- Polypropyplene embedded pipes
- •TV & telephone (lc circuit)
- Extention for split or concealed ac system
- Premium choice sanitary wares and fixtures (grohe)
- Central heating european standards
- Water tank capacity 2000-litre for each apartment







RENDERING AND BROCHURE DESIGN ARE CREATED BY t12 www.t12.tv

+961 3 231 736 +961 6 412 144

www.othmanconstruction.com
Info@othmanconstruction.com