





INDEX

Location

 Jawaher Destination Map 	4
Plans	7
Typical Floor Plan Block A	8
Typical Floor Plan Block B	11

Interior Design


• Salon 1	3
-----------	---

- Dining Room 15
- Kitchen
- Master Bedroom 20

18

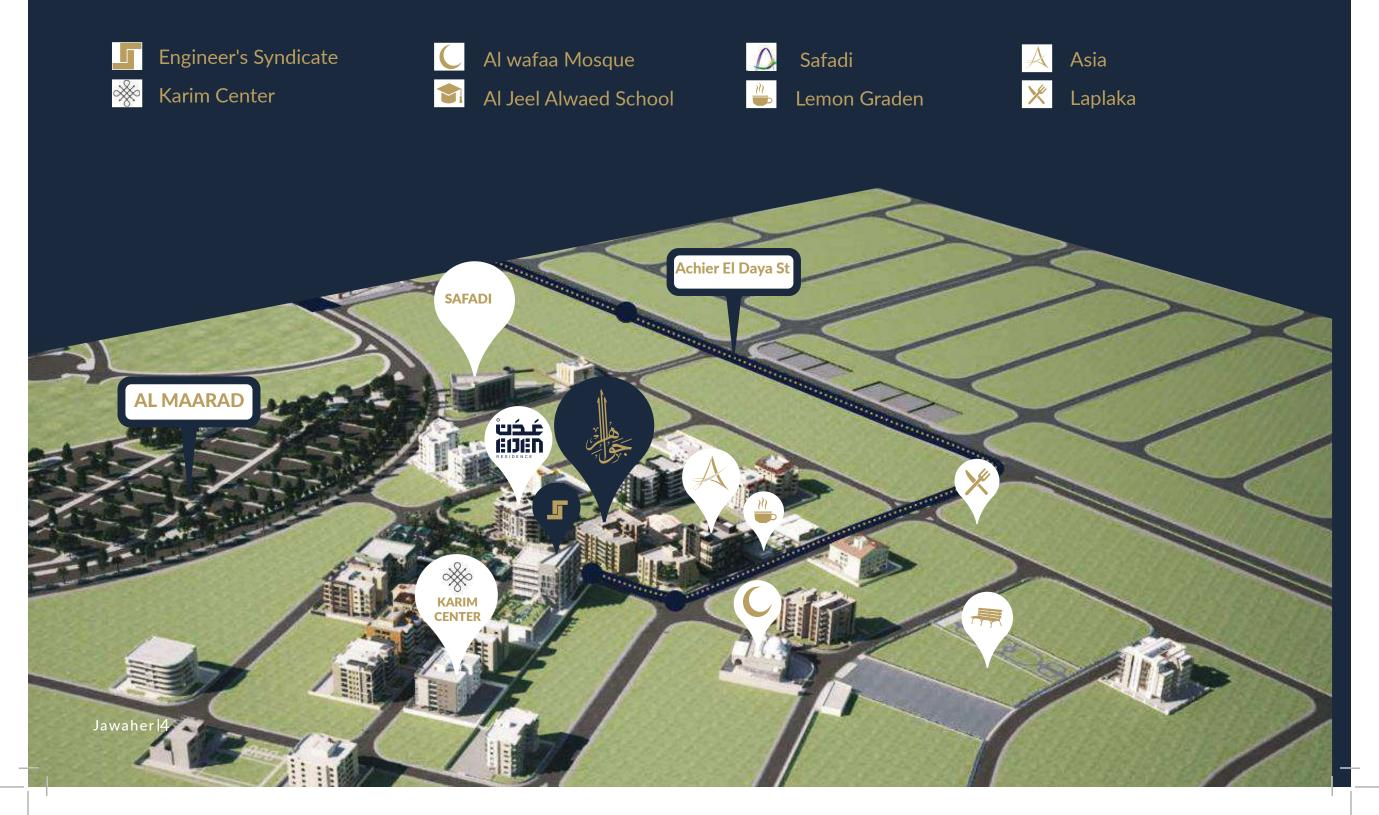
22

• Specifications





JAWAHER DESTINATION MAP



LOCATION IN DAM WEL FAREZ



JAWAHER is located in Front of The Engineer's Syndicate beside of Eden Building in Tripoli with a stunning View and Lovely open architecture, and a great Location in Dam w Farez.

Jawaher | 5

DON'T DREAM YOUR LIFE BUT LIVE YOUR OWN DREAM!

OWN DREAM!

JEWELS 16



- Typical Floor Plan | Block A
- Typical Floor Plan | Block B



TYPICAL FLOOR PLAN | BLOCK A | 350 SQM



SLEEPING AREA

- Master Bedroom (450x360)
- Bathroom (300x260)
- Dressing Room (260x300)
- Bedroom 1 (310x370)
- Bathroom (300x170)
- Dressing Room (200x170)
- Bedroom 2 (400x370)
- Bathroom (225x210)
- Bedroom 3 (400x340)
- Bathroom (225x210)
- Dressing Room (200x170)
- 2 Maid's Room each (175x305)
- Bathroom (200x175)

LIVING AREA AND KITCHEN

- Living Room (350x500)
- Kitchen (660x350)
- Salon & Dining (500x1200)
- Balcony (300x1270)
- loggia (340x320)
- w.c. (200x140)





TYPICAL FLOOR PLAN | BLOCK B | 338 SQM





SLEEPING AREA

- Master Bedroom (450x360)
- Bathroom (300x180)
- Dressing Room (260x300)
- Bedroom 1 (310x370)
- Bathroom (300x170)
- Dressing Room (200x170)
- Bedroom 2 (400x370)
- Bathroom (225x210)
- Bedroom 3 (400x340)
- Bathroom (225x210)
- Dressing Room (200x170)
- Maid's Room (150x300)


LIVING AREA AND KITCHEN

- Living Room (350x500)
- Kitchen (660x350)
- Salon & Dining (485x1200)
- Balcony (300x1270)
- Loggia(330x340)
- W.C. (200x140)

教育学の




BUILDING YOUR VISIONS. CREATING REALITY





Jawaher|12















THERE IS NOTHING LIKE STAYING AT HOME FOR REAL COMFORT





SPECIFICATIONS

CIVIL WORK

- Double wall
- Anti-Seismic design

ALUMINUM

- Technal Jx
- Roller Shutters
- Double Glass

COMMON SERVISES

- Generators
- Interphone Videophon
- 3 Parking & Storage Room
- Automatic Parking Gates
- Two Elevaters ups online & geerless
- 0
- Landscape


TILES, CERAMICS & DOORS

- European ceramic
- Jawaher|22

- Bottochino Tiles
- Decor Gypsum Board
- Veneered Oak For all doors
- Stainless Steel handles
- Wood Kitchens as per customer's
- request at no additional cost

ELECTRICAL & MECHANICAL FIXTURES

- Gewiss fixture & sockets 2019
- Polypropylene embedded pipes
- TV & telephone (Ic circuit)
- Concealed A.C. system & split AC system
- Premium choice sanitary wares and
- fixtures (Grohe)
- Central heating european standards
- Water tank capacity 2000-litre
- for each apartment







ABED EL KARIM OTHMAN & SON'S



▶ +961 3 231 736
 ➡ +961 6 412 144
 ♥ www.othmanconstruction.com
 ➡ Info@othmanconstruction.com



ARCHITECT AHMAD MCHED